

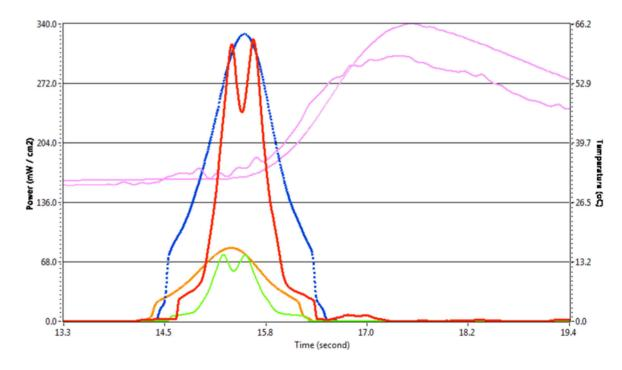
EIT UV POWERMAP® II EIT UV POWERVIEW SOFTWARE® III





The EIT UV PowerMAP II

The EIT PowerMAP II is a Profiling Radiometer that provides the irradiance (W/cm²), energy density (J/cm²), irradiance profile (Watts/cm² as a function of time) and temperature profile (°C as a function of time) in a new instrument from EIT. This compact, one-piece instrument is 60% smaller than the original EIT PowerMAP and measures UV in four (UVA, UVB, UVC, UVV) EIT spectral regions. The product features larger internal memory for more data gathering, and rapid transfer of data to our new UV PowerView Software III graphic data analysis program via USB interface.



The powerful EIT UV PowerView Software III program provides detailed visual and numerical analysis of your data. In this typical plot, time is shown on the X-axis, UV irradiance on the left Y-axis and temperature on the right Y-axis. The image shows the difference in performance for a focused lamp (in blue and orange) and an out-of-focus lamp (in red and green) with the temperature profiles in light purple.

UV POWERMAP® II PROFILING RADIOMETER

Profiling Radiometers such as the UV PowerMAP II provide an extensive "picture" of the UV source(s) and how the UV is delivered to the cure surface. The irradiance (W/cm²), energy density (J/cm²), irradiance profile (Watts/cm² as a function of time) and the temperature profile (°C as a function of time) are available when the data is transferred to the computer. Profiling radiometers quickly and easily identify:

- The number of lamps and bulb type in each position
- · Lamp focus/Changes to the focus
- Process speed and/or exposure time variations
- Uniformity of the UV across bulb length
- The performance of individual lamps in multi-lamp systems
- Maintenance needs before they impact product quality
- · System changes over time with the comparison to stored files

UV PowerMAP° II

PowerMAP II Features

- Size: The PowerMAP II is approximately 60% smaller than the original EIT PowerMAP. Its small compact size of 5.5" x 2.1" x 0.55" (13.8 cm x 5.3 cm x 1.27 cm) allows it to measure UV in areas such as molding lines or chill drums that were not previously accessible
- Instrument Responsivity: The PowerMAP II is currently available with EIT UVA, UVB, UVC and UVV in a 10 W/cm² dynamic range
- Sample Rate: Instrument has a user adjustable from 128-2048 (Hz) samples per second
- Temperature Measurement: The unit supports a J-type thermocouple that is included with the system at a sample rate of 32 Hz
- Memory Capacity: The PowerMAP II memory supports 65 minutes of data collection time at a sample rate of 2048 Hz.
- Battery: Typical battery life is 100 minutes. Battery is rechargeable via a provided smart charger. With the smart charger, the battery charges in fast mode (+/- 90 minutes). The time to charge via a computer USB port is dependent on USB port
- Pause Mode: Allows the user to 'pause' the PowerMAP II to collect information on up to eight different UV systems before transferring the data to a computer. When using Pause Mode, the collected data will automatically be broken into individual files. Example of the file structure is shown below
 - 20180221_1 PM II H Bulb multiple passes_1_run_1

 20180221_1 PM II H Bulb multiple passes_1_run_1.tdms_index

 20180221_1 PM II H Bulb multiple passes_1_run_2

 20180221_1 PM II H Bulb multiple passes_1_run_2.tdms_index

 20180221_1 PM II H Bulb multiple passes_1_run_3

 20180221_1 PM II H Bulb multiple passes_1_run_3.tdms_index

 20180221_1 PM II H Bulb multiple passes_1_run_4.

 20180221_1 PM II H Bulb multiple passes_1_run_4.tdms_index

Above: Format of files collected when the Pause Mode is utilized

Right: Operator/Data Transfer end of the PowerMAP II. Different modes (Stop, Run, Pause) are indicated by the color of the LED





Above: Top to Bottom

- Size comparison of the new Power-MAP II to the legacy PowerMAP
- PowerMAP II with thermocouple
- Optics side of PowerMAP II







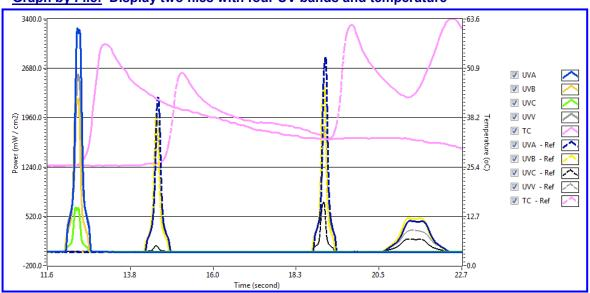
UV POWERVIEW SOFTWARE® III FEATURES

EIT's UV PowerView Software III is an updated program designed to work with the PowerMAP II & Profiler versions of the Power Puck[®] II, UviCure Plus[®] II Profiler and UV LEDCure™. UV PowerView Software III is a National Instruments LabVIEW based program designed to work on Windows 7-10. Collected data is stored in LabVIEW based *.tdms file format.

Instrument /Software Features

- USB Download
- LabView (*.tdms) file format
- Multiple right click options
- Files are easy to share and export to Excel
- Easily capture and share screen shots, add process notes to files in the enhanced notes section

Graph by File: Display two files with four UV bands and temperature



Summary By Table				
	Sample File	Reference File	Difference	%
UVA- Power (mW/cm2)	3266.950	2837.660	429.291	15.1
UVB- Power (mW/cm2)	2271.329	2419.520	-148.191	-6.1
UVC- Power (mW/cm2)	651.502	720.282	-68.780	-9.5
UVV- Power (mW/cm2)	2592.923	1835.324	757.599	41.3
TC_Peak(oC)	57.100	63.600	-6.500	-10.2
UVA- Energy (mJ/cm2)	836.688	1465.192	-628.503	-42.9
UVB- Energy (mJ/cm2)	563.862	1344.463	-780.601	-58.1
UVC- Energy (mJ/cm2)	147.622	310.246	-162.624	-52.4
UVV- Energy (mJ/cm2)	701.967	1106.244	-404.277	-36.5
TC_Mean(oC)	31.202	34.050	-2.848	-8.4
Enable cursors	OFF			
Time	0.00			
Time - Ref	28.84			

Sample Information & Notes - 20180320_1 Model: PowerMap2 Board Temperature: 30 Battery Voltage: 1.47 Firmware Version: 1.46 Serial Number: 13 Calibration Date: CalEIT Actual Sample Rate: 2130.5 Date & Time: 3/20/2018 11:40:36 AM

Left:

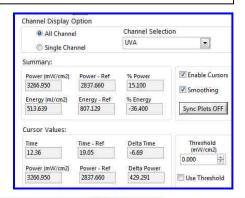
<u>Table by File</u> with data displayed by units. The data can also be displayed by UV Bands

Bottom Left:

Sample Information screen with data transfer time and sample information. User notes can also be added in this area of the software

Below:

Summary/Cursor section of the software allows analysis of the file



EIT® PowerMAP® II / UV PowerView Software® III Product Specifications

Specifications are subject to change without notice

Physical

Unit Dimensions	5.5" x 2.1" x 0.55" (LWH) 13.8 x 5.3 x 1.27 (cm)		
Materials	Aluminum & Stainless Steel		
Instrument Weight	7.3 ounces (207 grams)		
Carrying Case, Ship Kit	Supplied with carrying case, cut polyurethane foam interior, scuff resistant nylon exterior cover, USB cable and USB drive with PowerView III software/manual		
Time-Out Period	2 minutes from Standby Mode (Red Flashing LED) with no button activity		
Battery/Battery Life	Rechargeable Smart charger provided with unit recharges in fast mode (+/- 90 minutes). Charge speed on USB ports varies depending on the computer USB port. Battery life: 100 minutes typical		

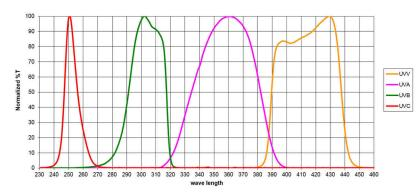
Optics & Temperature

Spectral Response	Four Bands: 320-390nm (UVA), 280-320nm (UVB), 250-260nm (UVC), 395-445nm (UVV) See below
Dynamic Range	10 W/cm ² High Range (Standard)
Suggested Operating Range	UVA, UVB, UVV - 100mW/cm² to 10W/cm² UVC - 10mW/cm² to 1W/cm²
Spatial Response	Approximately Cosine "Lambertian"
Calibration	Supplied with NIST traceable calibration certificate
Thermocouple	Supplied with J type Thermocouple, effective sample rate of 32 Hz

Unit Performance

Memory Capacity	65 minutes of data collection time	
Accuracy	+/- 10%; +/- 5% typical plus ±0.2% of full scale Typical ±5% or better	
Repeatability	± 2-5% typical; Dependent on source and equipment (conveyor) stability, unit alone better than 2.0%	
Sample Rate Adjustment	User adjustable from 128-2048 Hz (128-256-512-1024-2048)	
Operating Temperature	0-75°C Internal temperature; withstands high external temperatures for short periods (Audible alarm indicates when temperature has exceeded upper limit)	
PowerView Software III	National Instruments LabVIEW based programming designed for Windows 7-10. Collected data stored in Lab - VIEW based *.tdms files	

UVA, UVB, UVC, UVV Transmission scan



Typical EIT Optic Response

- UVA (320-390nm) UVB (280-320nm)
- UVC (250-260nm) UVV (395-445nm)

Designed and manufactured in the USA

This equipment is in conformity with the following standards and therefore bears CE marking: IEC 61326-1:2005, EN55011: 1998, EN61000-4-2: 1995, A1: 1998, A2: 2001; EN 61000-4-3: 2002, A1: 2002, following the provisions of the applicable directives: 98/34/EEC and amendments, 89/336/EEC and amendments.



For more information contact EIT or:

EIT LLC., 309 Kelly's Ford Plaza SE Leesburg VA 20175 USA P: 703-478-0700 • E: uv@eit.com • Web: www.eit.com